Family Need

Explore what family means to you and how it supports recovery. Remember family can be biological or chosen. Complete each box and continue the activity on the next page.

What does a healthy relationship look like to you?	What does an unhealthy relationship look like to you?
)
	/
What does support look like for you?	
	How do you manage frustrations with those close to you?
	-
What Needs Does	
Your Family Provide? ☐ Childcare	
☐ Financial support	
☐ Emotional support	What are ways you feel valued in a
☐ Housing	relationship from others?
☐ Transportation	
☐ Spiritual support	
☐ Assists with problems	
Who do you feel close to and can do	epend upon?



Family Need

What does family mean to you?				

How does your family support recovery?

How does your family create barriers to your recovery?

- ★ Place a star next to the items that represent your biological family.
- ✓ Place a check mark next to the items that represent your chosen family.
- \bigcirc Circle the items that have both a \bigstar and \checkmark .



Family Need

How Many ★	How Many √	How Many ○
Where do you get the most supp		
How does this group support you	ır recovery?	
Where do you get the least supp	ort?	
What are the challenges you face	with this group in your recov	very journey?
How does this group support you	ir recovery?	
What would improve your relation	onship while also supporting y	your recovery with this
What skills do	you think would be helpful t	o work on?
☐ Healthy Boundaries	☐ Understanding I	Empathy
☐ Communication	☐ Developing Res	pect
☐ Conflict Management	☐ Preparing for Di	fficult Conversations
☐ Understanding Love	☐ Asking for Help	

Financial Need

Explore what is important for you to work towards financial freedom. Financial freedom is having enough savings and cash on hand to afford the kind of life you deserve for yourself and you family. Reflect on what financial freedom looks like to you and continue the activity on the next page.

Н	w would attaining fir	nancial freedom be	e impactful on your life	?
	Why is it so hard to stick to a		Write down monthly reoccurring)
Answer Y/N	budget?	Answer Y/N	expenses	Scale 1-10
Have a budget?		Usually pay for	Rent:	(1 low/ 10 High)
□ Yes □ No		things with cash?	Utilities:	How stressed are
		☐ Yes ☐ No	Cell:	you with your finances?
Taught how to manage money?		Do you balance	Insurance:	
☐ Yes ☐ No		your checkbook?	Food:	U often are
		☐ Yes ☐ No	Transportation:	How often are your finances
Burn through money quickly?		Do you have	Loans:	dictating what you do?
☐ Yes ☐ No		credit cards?		you ao.
Have bank		☐ Yes ☐ No		
account?		Do you trust the		How stressed are you doing this
□ Yes □ No		banks?		activity?
	L	☐ Yes ☐ No	l !	
			Continue on separate	
	1		paper if needed.	



Financial Need

What is one thing you are willing to do today to start working towards financial freedom you wrote on the previous page?


Understanding our strengths and barriers to reach a goal is important. Reflect and write down the strengths you have like organization, can do math, or anything else that contributes to what you identified. Also reflect and write down barriers that might prevent you from accomplishing this goal.

Strengths	Barriers	
A 51		
★ Place a star next to your greatest strengths to help you accomplish this goal.		
○ Circle the barriers you ha	ave control over to manage.	
On the barriers not circled, where can you get assistance to manage them?		
, , ,	_	
What type of assistance do you need to start working towards this goal?		
,		

Share with your case manager and write SMART Goals together to assist you on this journey

Housing Need

Explore what is important for you to feel safe and secure at where you reside. Write what you want in a place you call home. After completing, continue the activity on the next page.

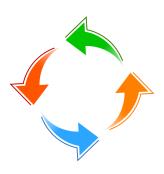




Housing Need

How well does your current living environment match what you identified on the first page?

Match	No Match		
★ Place a star next to the items in the match col	lumn that have the most value to you		
✓ Place a check mark next to the items in the no for you feeling safe and secure in your home?	·		
O Circle one item in the no match column you se	e as the most concerning issue.		
Identify the barriers that exist causing issues to	address the circled item		
What is one barrier you have control over to sta	rt addressing?		
What are the next steps to address this barrier?			
You plan to accomplish these steps by	(date)		

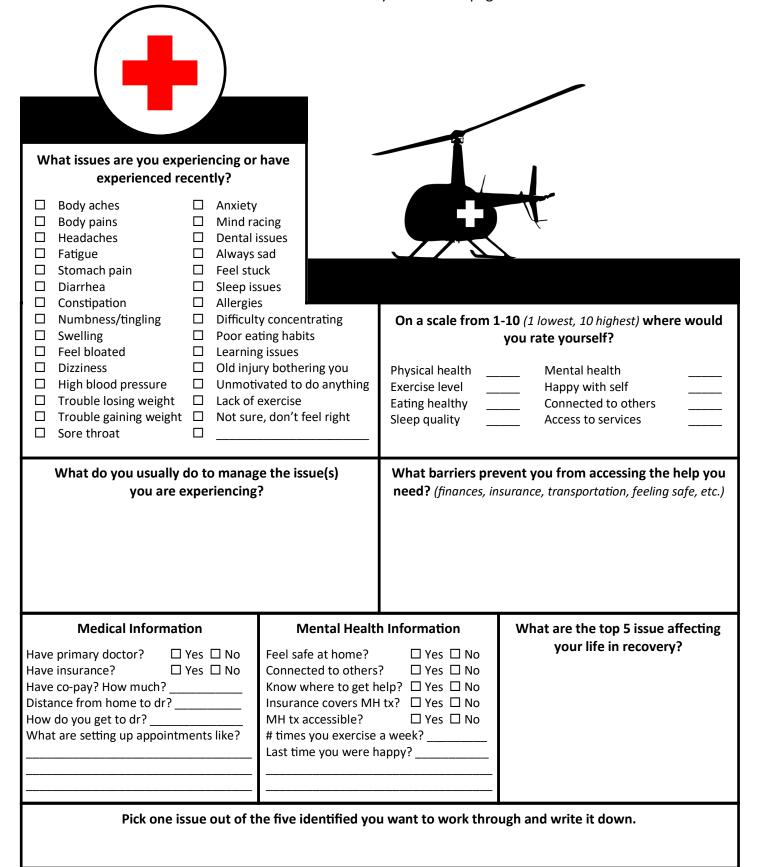


Problem Solving

Step 1: Name the Problem - identify the issue or barrier that prevented you from completing your task.
Try to leave emotions out of the issue/barrier.
Step 2: Understand Others — Identify who is involved in the issue and what was the interaction with
this person that added to the issue or barrier.
Step 3: Brainstorm Solutions - Think of solutions that will address what you wrote in understanding
others while also working towards a resolution of the issue/barrier.
Step 4: Evaluate the Options and Choose - Review each brainstorming solution and circle the best
option to meet your needs and successfully address the issue/barrier.
Step 5: Make a Plan - Decide when and how you will address the issue/barrier.
, , , , , , , , , , , , , , , , , , ,
Step 6: Reflect and Adjust - Evaluate the success of your plan and decide what changes need to be made
for future endeavors.

Medical Need

Explore the medical needs you have and how you meet them. Complete each box and continue the activity on the next page.



Medical Need



What is the issue you identified as wanting to address?			
Who is able to assist you to address this issue?			
What do you need to address this issue? (money, transportation, insurance, support, ect)			
Action Planning			
An action plan is a checklist for the steps or tasks you need to complete to achieve your goal. Be clear in what you want to accomplish when filling in the steps.			
Step 1:			
What to do if I hit a barrier?			
Step 2:			
What to do if I hit a barrier?			
Step 3:			
What to do if I hit a barrier?			

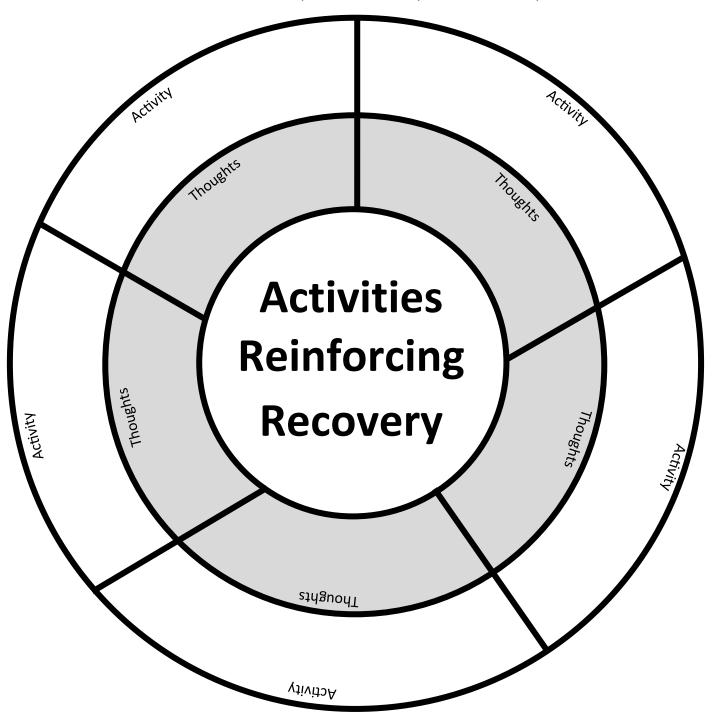
Medical Need



Step 4:
What to do if I hit a barrier?
Step 5:
What to do if I hit a barrier?
If you need more steps, continue on back of worksheet or blank paper
Advocating for yourself
Sometimes we feel like our voice or need is not heard. Sometimes this happens when we are uncomfortable or when we feel powerless. Prepare your self by completing the 4 W's and an H to meet your needs and ensure your issue is heard.
What is the issue:
When did it start:
Why is it important for you to get this addressed:
Who is affected by this issue:
How you want this issue to be resolved:

Name			
,			
Data			

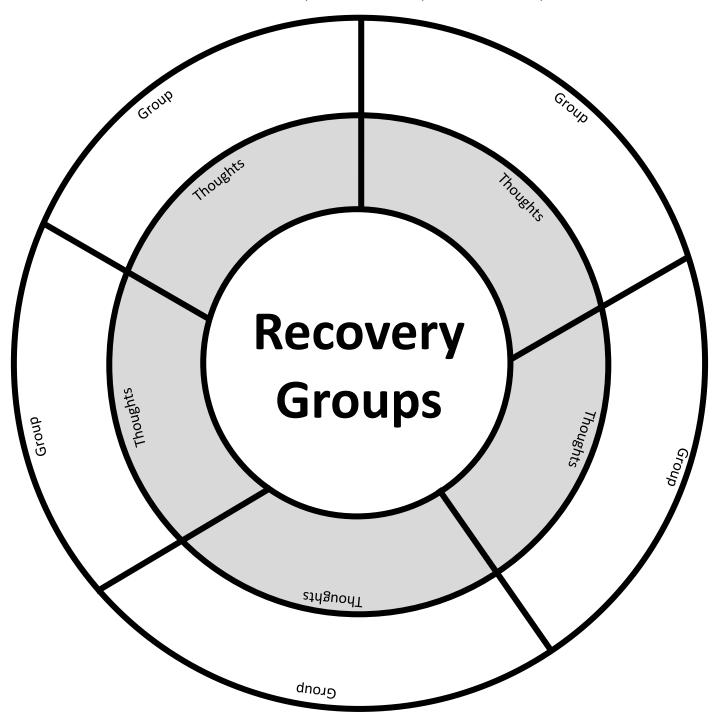
We want you to explore having fun in a positive way that supports recovery. Write down five activities you are willing to do and go out and try them. After you do each activity, write down your thoughts about the activity. Once all five activities accomplished, reflect about the experience and complete the bottom questions.



What types of activities are you interested in	What value do you find in attending these activities?
attending more? Why?	
	- -

Name			
Data			

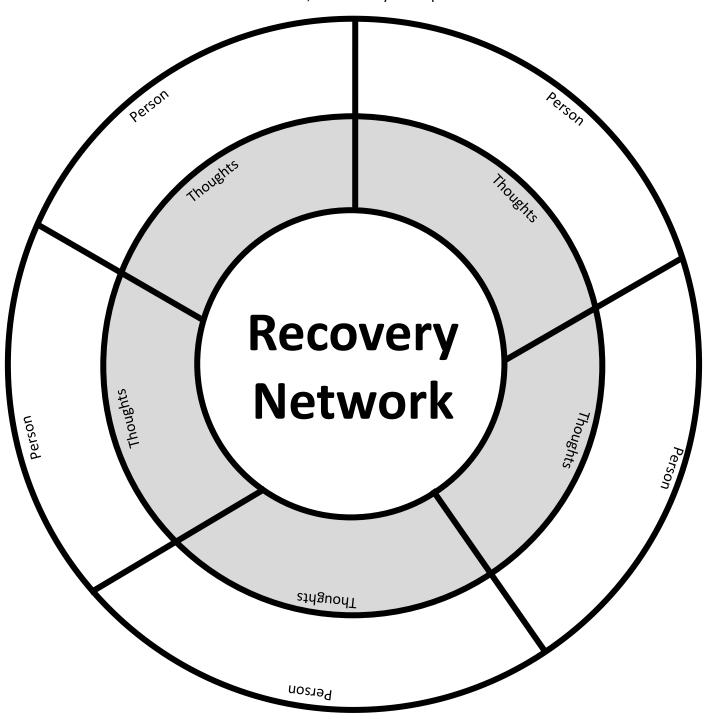
We want you to explore getting connected to your community that will support your recovery. Write down five recovery groups you are willing to visit. After visiting them, write down your thoughts about the experience. Once all five recovery groups are attended, reflect about the experience and complete the bottom questions.



What types of groups are you interested in attending	What value do you find in attending these groups?		
more? Why?			

Name			
Data			

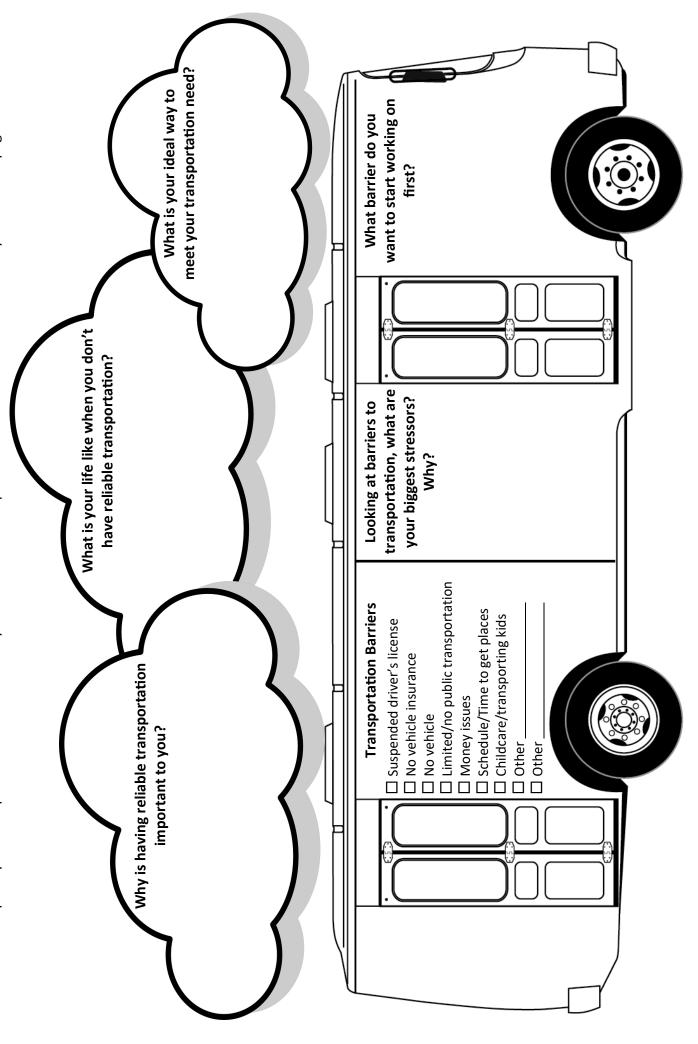
We want you to explore having fun in a positive way that supports recovery. Write down five individuals that you can connect with to be a part of your recovery network. After you identify them, please write down your thoughts about how they may assist you. At the bottom, reflect on your experience.



What are qualities you need from people in your	What are ways you can strengthen your recovery		
ecovery network?	network?		

Transportation Need

Explore your transportation needs and how you meet them. Complete each box and continue the activity on the next page.



Transportation Need

Goal setting is a good way to stay focused on what you want to achieve. Write what you want to accomplish in the next six months (short-term) and year (long-term).

Short-Term Goal (6 months)	Long-Term Goal (12 months)
•	e in the future when addressing your transportation vious page of what you want to start working on.
An action plan is a checklist for the steps or goal. Be clear in what you want to accomplish related to the identified barrier. This activity	Planning tasks you need to complete to achieve your when filling in the steps. Each step should be can be completed with your case manager if
Step 1:	
What to do if I hit a barrier?	
Step 2:	
What to do if I hit a barrier?	

Transportation Need

Step 3:
What to do if I hit a barrier?
Step 4:
What to do if I hit a barrier?
If you need more steps, continue on back of worksheet or blank paper
Advocating for yourself
Sometimes we feel like our voice or need is not heard. Sometimes this happens when we are uncomfortable or when we feel powerless. Prepare your self by completing the 4 W's and an H to meet your needs and ensure your issue is heard.
What is the issue:
When did it start:
Why is it important for you to get this addressed:
Who is affected by this issue:
How you want this issue to be resolved: